


About The Essence

The Essence is an 84-unit condominium complex that sits along Chong Kuo Road, part of the Singapore government's designated rejuvenation region.

Nestled in a private residential enclave, it enjoys a low density environment that assures a peaceful lifestyle.





Specially conceptualised for life's every rhythm, The Essence exists together with the dweller in perfect harmony.

Every leaf, every stone, every ray of sunshine is perfectly designed for optimum wellbeing.

Life in Rhythm



AREA ZONE

Water Bodies	Nature
Land	Roads
MRT	457
Springleaf MRT Khatib MRT	梵 7 梵 12
ACCESSIBILITY	æ
CTE SLE BKE Woodlands Checkpoint	 3 5 6 12

NATURE	(@)
Springleaf Nature Park	
Lower Seletar Reservoir Park	5
Upper Seletar Reservoir Park	2
Lower Peirce Reservoir Park	ę
Sembawang Park Connector	12
Upper Peirce Reservoir Park	13
Central Catchment Nature Reserve	14

LIFESTYLE	â
Mandai Integrated Resort	16
Singapore Zoo	12
River Safari	12
Night Safari	12
Bird Park (relocated from Jurong)	12
Rainforest Park	16
Banyan Tree Resort	16

Golf Courses	Ŕ
Executive Golf Course at Upper Seletar Reservoir	2
Orchid Country Club	6
Seletar Country Club	13
Sembawang Country Club	5
Singapore Island Country Club	11

Important note: All travelling time is approximately calculated in minutes from the property's location





A haven for nature lovers



Upper Seletar Reservoir Park

Strategically nestled right within **4 major water bodies** with each its own park, The Essence is one with nature. Indulge in strolls through verdant foilage, or take an afternoon respite along calm waters.

Lower Seletar Reservoir Park Upper Seletar Reservoir Park Lower Peirce Reservoir Park Sembawang Park Connector Upper Peirce Reservoir Park Central Catchment Nature Reserve



Lower Peirce Reservoir Park



_ower Seletar Reservoir Park

Be a neighbour to Mandai Integrated Resort

leafy swathe of Mandai into a **126ha eco-tourism hub**, the area will house the famous Singapore Zoo, the River Safari,

There will also be **eco-sensitive accommodations** such as camps, tents and family rooms, together with Singapore's



The iconic orangutan in Singapore Zoo





Beautiful and colourful toucan in Jurong Bird Park

Gateway to important hubs

The **Singapore Rapid Transit System (RTS) Link** is slated to complete by end 2024, which brings greater accessibility and convenience to dwellers of The Essence.





Seafood restaurant on stilts by the beach of Senibong, Johor Bahru at sunset on a low tide

Direct access to city centre

Just 500m away is the new **Springleaf station** (on the Thomson-East Coast Line), which will be operational by The Essence's TOP.

The **Thomson-East Coast Line** is connected to every current MRT line.

Enjoy direct access to **Orchard and Marina Bay stations**, which are around **20 minutes away** on the Southbound track.

Also, with **Woodlands North station** just 3 stations from Springleaf station (Northbound track), Johor Bahru becomes a convenient destination.





Convenient routes to other districts

In addition, The Essence is conveniently located a short distance away from the **North-South integrated transport corridor**, which is expected to be completed around 2026. Running parallel to the **Central Expressway (CTE)**, it will greatly reduce time taken for inter-town travel. A cycling path along the entire stretch of the highway will also link up **Park Connector Networks** and the dedicated cycling path networks within HDB towns along the corridor.

Source: Wildseed Café & Bar and Poppy Floral Studio



-

10

8

GHC.

State of Lot

Anna

161

Enjoy a gastronomical adventure

Located near a variety of local and international cuisines, your tastebuds will never be bored!



YOUNGS Bar & Restaurant Modern European cuisine Source: YOUNGS Bar & Restaurant

The Summerhouse Farm-to-table dining Source: The Summerhouse





Source: Wildseed Café & Bar and Poppy Floral Studio



Wildseed Café & Bar A place to avoid the crowd Source: Wildseed Café & Bar



Wheeler's Estate Laid-back café experience



ORTO A sanctuary for nature lovers, Singapore's first multi-recreational park that is open 24 hours a day Source: ORTO



Di Wei Teochew Restaurant Teochew classics








Lap Pool

Enjoy a refreshing dip in our 40m lap pool, surrounded by flourishing plants

Pool Deck

Relax and bask in the warm, afternoon sun on our spacious pool deck








Gymnasium

Get your dose of exercise with our gym weights and cardio machines

Kids Pool

Let your children play safely with our designated kids pool







Contemplation and Serenity Courts

Unwind and take in the fresh air amidst calming greenery with family and friends

Pool Pavilion

Dine with family and friends with the scenic backdrop of the lap pool and the sunset – great for parties and gatherings with a comfortable seating area











- A DROP OFF POINT
- B 40M LAP POOL
- C KIDS POOL
- D POOL PAVILION
- E POOL DECK

- **F** BBQ PAVILION
- G GYM
- **H** CONTEMPLATION COURT
- I SERENITY COURT
- J LAWN

- K BICYCLE PARKING
 L PEDESTRIAN SIDE GATE
 M COVERED LINKWAY
 N GUARD HOUSE
- **O** SUBSTATION



M

P BIN CENTRE / GEN SET
Q VENTILATION SHAFT
R BULK WATER METER



CHONG KUO ROAD

Commence of the other

Unit Distribution

NORTH BLOCK

	1	2	3	4	5	6	7	8	9	10
5TH	B1-R2	C2-R	B3-R	B2-R2	A1-R	82-R1	B3-R	C1-R	B1-R1	A2-R
	(786 sqft)	(1679 sqft)	(1001 sqft)	(893 sqft)	(689 sqtt)	(904 sqft)	(1001 sq#t)	(1389 sqft)	(753 sqft)	(581 sqtt)
4TH	B1	C2	B3	B2	A1	B2	B3	C1	B1	A2
	(624 sqft)	(1259 sqft)	(732 sqft)	(700 sqft)	(538 sqft)	(700 sqft)	(732 sqft)	(1076 sqft)	(824 sqft)	(538 sqtt)
3RD	B1	C2	B3	B2	A1	82	B3	C1	B1	A2
	(624 sqft)	(1259 sqft)	(732 sqft)	(700 sqft)	(538 sqft)	(700 sqft)	(732 sqft)	(1076 sqft)	(624 sqft)	(538 sqft)
2ND		C2a (1227 sqft)		B2a (700 sqft)	84 (689 sqft)		B3a (732 sqft)	C1a (1044 sqft)		B5 (818 sqft)
1ST		C2a-G (1227 sqft)		B2a-G	84-G (689 sqft)		B3a-G	C1a-G (1044 sqft)		85-G (818 sqft)

SOUTH BLOCK

	11	12	13	14	15	16	17	18	19	20
5TH	B1-R2	C2-R	83-R	B2-R2	A1-R	B2-R1	B3-R	C1-R	81-R1	A2-R
	(788 sqft)	(1679 sqit)	(1001 sq/t)	(893 sqft)	(689 sqtt)	(904 sqft)	(1001 sqtt)	(1389 sqft)	(753 sqft)	(581 sqtt)
4TH	B1	C2	B3	B2	A1	B2	B3	C1	B1	A2
	(624 sqft)	(1259 sq#)	(732 sqft)	(700 sqft)	(538 sqft)	(700 sqft)	(732 sqft)	(1076 sqft)	(624 sqft)	(538 sqft)
3RD	B1	C2	B3	B2	A1	B2	B3	C1	B1	A2
	(624 sq ⁴)	(1259 sq!t)	(732 sqft)	(700 sqft)	(538 sqtt)	(700 sqft)	(732 sqft)	(1076 sqft)	(624 sq!t)	(538 sq1t)
2ND		C2a (1227 sqft)		B2a (700 sqtt)	84 (689 sqft)		B3a (732 sqft)	C1a (1044 sqft)		85 (818 sqft)
1ST		C2a-G (1227 soft)		B2a-G	B4-G (689 sqft)		B3a-G (732 sqft)	C1a-G		85-G (818 sqft)

UNIT TYPES

1 Bedroom + Study	538 - 689 sq ft			
2 Bedroom	624 - 786 sq ft			
2 Bedroom Premium	700 - 1001 sq ft			
3 Bedroom	1044 - 1389 sq f			
3 Bedroom Premium	1227 - 1679 sq f			

TYPE A1

#03-05, #04-05 #03-15, #04-15(mirror) 50 sq m / 538 sq ft

TYPE A1-R

#05-05 #05-15 (mirror) 64 sq m / 689 sq ft includes 14 sqm / 151 sq ft void area (high ceiling) above living & balcony

1 BEDROOM + STUDY

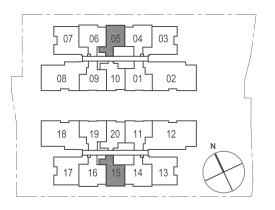
TYPE A2

#03-20, #04-20 #03-10, #04-10 (mirror) 50 sq m / 538 sq ft

TYPE A2-R

#05-20 #05-10 (mirror) 54 sq m / 581 sq ft includes 4 sqm / 43 sq ft void area (high ceiling) above balcony

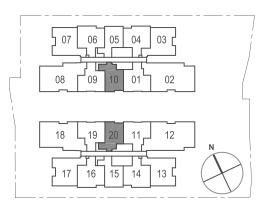




Floor areas are inclusive of PES, balconies, a/c ledges and voids. Floor areas are of approximate measurement and subject to final survey. The plans are subject to changes as required or approved by relevant authorities. The balconies shall not be enclosed unless with approved balcony screens. Floor areas are inclusive of PES, balconies, a/c ledges and voids. Floor areas are of approximate measurement and subject to final survey. The plans are subject to changes as required or approved by relevant authorities. The balconies shall not be enclosed unless with approved balcony screens.



1 BEDROOM + STUDY



TYPE B1

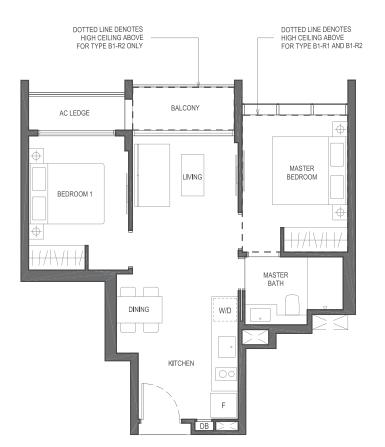
#03-01, #04-01, #03-19, #04-19 #03-09, #04-09(mirror) #03-11, #04-11 (mirror) 58 sq m / 624 sq ft

TYPE B1-R1

#05-09 (mirror) #05-19 70 sq m / 753 sq ft includes 12 sqm / 129 sq ft void area (high ceiling) above master bedroom

TYPE B1-R2

#05-01 #05-11 (mirror) 73 sq m / 786 sq ft includes 15 sqm / 161 sq ft void area (high ceiling) above master bedroom & balcony



2 BEDROOM

TYPE B2

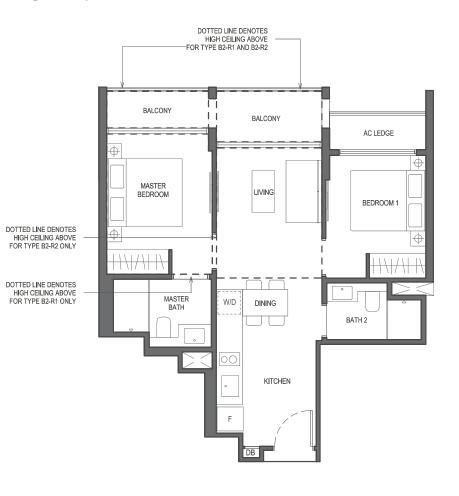
#03-04, #04-04 (mirror) #03-16, #04-16(mirror) #03-06, #04-06, #03-14, #04-14 65 sq m / 700 sq ft

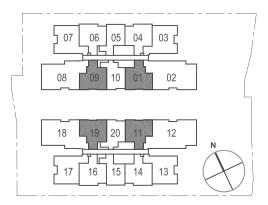
TYPE B2-R1

#05-06 #05-16 (mirror) 84 sq m / 904 sq ft includes 19 sqm / 205 sq ft void area (high ceiling) above master bedroom & balcony

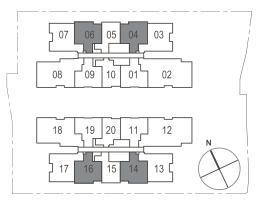
TYPE B2-R2

#05-04 (mirror) #05-14 83 sq m / 893 sq ft includes 18 sqm / 194 sq ft void area (high ceiling) above living & balcony





Floor areas are inclusive of PES, balconies, a/c ledges and voids. Floor areas are of approximate measurement and subject to final survey. The plans are subject to changes as required or approved by relevant authorities. The balconies shall not be enclosed unless with approved balcony screens. Floor areas are inclusive of PES, balconies, a/c ledges and voids. Floor areas are of approximate measurement and subject to final survey. The plans are subject to changes as required or approved by relevant authorities. The balconies shall not be enclosed unless with approved balcony screens.



TYPE B2a #02-04 #02-14 (mirror) 65 sq m / 700 sq ft

TYPE B2a-G #01-04 #01-14 (mirror) 65 sq m / 700 sq ft

2 BEDROOM PREMIUM

TYPE B3

#03-07, #04-07, #03-13, #04-13 #03-03, #04-03 (mirror) #03-17, #04-17 (mirror) 68 sq m / 732 sq ft

TYPE B3-R

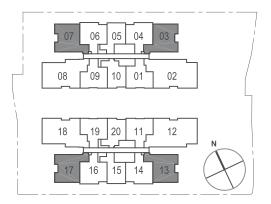
#05-07, #05-13 #05-03, #05-17 (mirror) 93 sq m / 1001 sq ft includes 25 sqm / 269 sq ft void area (high ceiling) above bedroom 1, living & balcony





Floor areas are inclusive of PES, balconies, a/c ledges and voids. Floor areas are of approximate measurement and subject to final survey. The plans are subject to changes as required or approved by relevant authorities. The balconies shall not be enclosed unless with approved balcony screens. Floor areas are inclusive of PES, balconies, a/c ledges and voids. Floor areas are of approximate measurement and subject to final survey. The plans are subject to changes as required or approved by relevant authorities. The balconies shall not be enclosed unless with approved balcony screens.





TYPE B3a #02-07 #02-17 (mirror) 68 sq m / 732 sq ft

TYPE B3a-G #01-07 #01-17 (mirror) 68 sq m / 732 sq ft

2 BEDROOM PREMIUM

TYPE B4 #02-05

#02-15 (mirror) 64 sq m / 689 sq ft

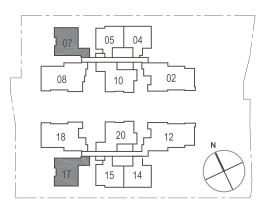
TYPE B4-G #01-05 #01-15 (mirror) 64 sq m / 689 sq ft





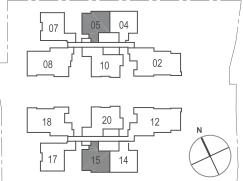






Floor areas are inclusive of PES, balconies, a/c ledges and voids. Floor areas are of approximate measurement and subject to final survey. The plans are subject to changes as required or approved by relevant authorities. The balconies shall not be enclosed unless with approved balcony screens.

Floor areas are inclusive of PES, balconies, a/c ledges and voids. Floor areas are of approximate measurement and subject to final survey. The plans are subject to changes as required or approved by relevant authorities. The balconies shall not be enclosed unless with approved balcony screens.



TYPE B5 #02-20 #02-10 (mirror) 76 sq m / 818 sq ft

TYPE B5-G #01-20 #01-10 (mirror) 76 sq m / 818 sq ft

2 BEDROOM PREMIUM

TYPE C1

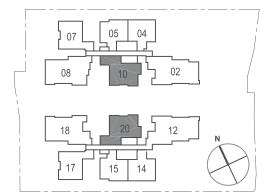
#03-18, #04-18 #03-08, #04-08 (mirror) 100 sq m / 1076 sq ft

TYPE C1-R

#05-18 #05-08 (mirror) 129 sq m / 1389 sq ft includes 29 sqm / 312 sq ft void area (high ceiling) above master bedroom, living & balcony

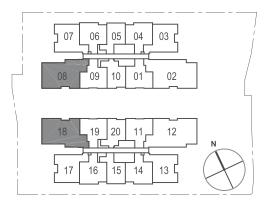






Floor areas are inclusive of PES, balconies, a/c ledges and voids. Floor areas are of approximate measurement and subject to final survey. The plans are subject to changes as required or approved by relevant authorities. The balconies shall not be enclosed unless with approved balcony screens. Floor areas are inclusive of PES, balconies, a/c ledges and voids. Floor areas are of approximate measurement and subject to final survey. The plans are subject to changes as required or approved by relevant authorities. The balconies shall not be enclosed unless with approved balcony screens.

3 BEDROOM



TYPE C1a #02-18 #02-08 (mirror) 97 sq m / 1044 sq ft

TYPE C1a-G #01-18

#01-08 (mirror) 97 sq m / 1044 sq ft

PES



PES



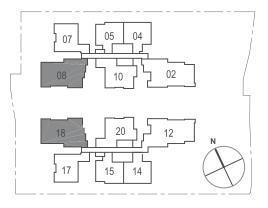


#03-12,#04-12 #03-02, #04-02 (mirror) 117 sq m / 1259 sq ft

TYPE C2-R

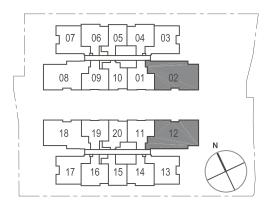
#05-12 #05-02 (mirror) 156 sq m / 1679 sq ft includes 39 sqm / 420 sq ft void area (high ceiling) above living/dining, bedroom 1 & balconies





Floor areas are inclusive of PES, balconies, a/c ledges and voids. Floor areas are of approximate measurement and subject to final survey. The plans are subject to changes as required or approved by relevant authorities. The balconies shall not be enclosed unless with approved balcony screens.

Floor areas are inclusive of PES, balconies, a/c ledges and voids. Floor areas are of approximate measurement and subject to final survey. The plans are subject to changes as required or approved by relevant authorities. The balconies shall not be enclosed unless with approved balcony screens.



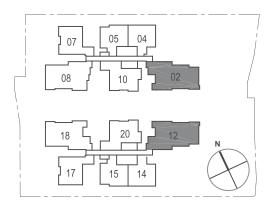
TYPE C2a #02-12 #02-02 (mirror) 114 sq m / 1227 sq ft

TYPE C2a-G #01-12 #01-02 (mirror) 114 sq m / 1227 sq ft



3 BEDROOM

PREMIUM

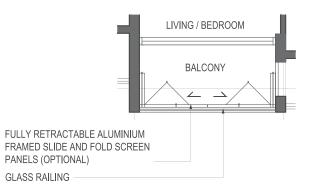


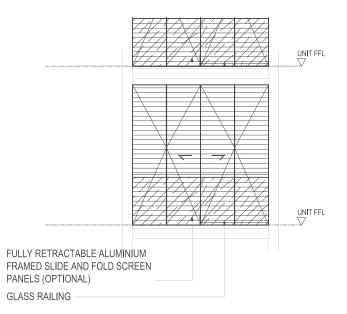
GLASS RAILING

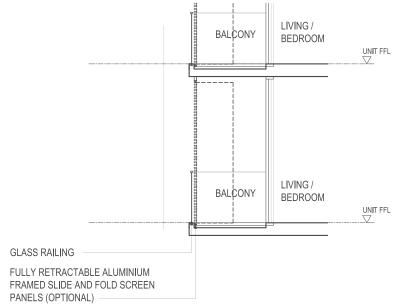
Floor areas are inclusive of PES, balconies, a/c ledges and voids. Floor areas are of approximate measurement and subject to final survey. The plans are subject to changes as required or approved by relevant authorities. The balconies shall not be enclosed unless with approved balcony screens.

SECTION

BALCONY SCREEN











Lian Soon Holdings Pte Ltd



Developer: Chong Kuo Development Pte Ltd (UEN No. 201806112Z). Developer Licence: C1291. Lot no.: MK13-06293L, Chong Kuo Road. Land Tenure: 99 years commencing from 04 May 2018. Expected Date of Vacant Possession: 6 February 2023. Expected Date of Legal Completion: 6 February 2026 or 3 years after the date of delivery of vacant possession of the property, whichever is earlier

While every reasonable care has been taken in preparing this brochure and in constructing the sales models and sales gallery/showflats (the "Materials"), the Developer and its agent cannot be held responsible for any inaccuracies or omissions. Visual representations, models, showflat displays and illustrations, photographs, art renderings and other graphic representations and references are intended to portray only artistic impressions of the development and cannot be regarded as representation of fact. Floor areas are approximate measurements and subject to final survey. The property is subject to inspection by the relevant authorities to comply with the current codes of practiced. All information, specifications, renderings, visual representations, location of facilities, finishes, appliance selection and plans are current at the time of publications and are subject to change as may be required by us and/or the competent authorities and shall not be regarded as statements or representations of facts. All plans are subject to amendments as directed and/or approved by the building authorities. All areas are approximate measurements only and subject to final survey. The Materials are not intended to be contractual documents and shall not be regarded as statements or representations of facts. All plans are subject to amendments as directed and/or approved by the building authorities. All areas are approximate measurements only and subject to final survey. The Materials are not intended to be contractual documents and shall not form part of any offer or contract. The Developer shall not be bound by any statement, representation or promise (written or oral) by its agents and contractors. The Sales and Purchase Agreement shall form the entire agreement between us, the Developer and the Purchaser, and shall statements, representations or promises made by the Developer or its agents, which are not embodied in the Sale and Purchase Agreement.

LUXURY PROPERTIES BY



